

## Albuquerque, NM

## 2021

### Mean Appraised Value

\$324,019

Mean Appraised Value in Communities of Color

# \$206,993

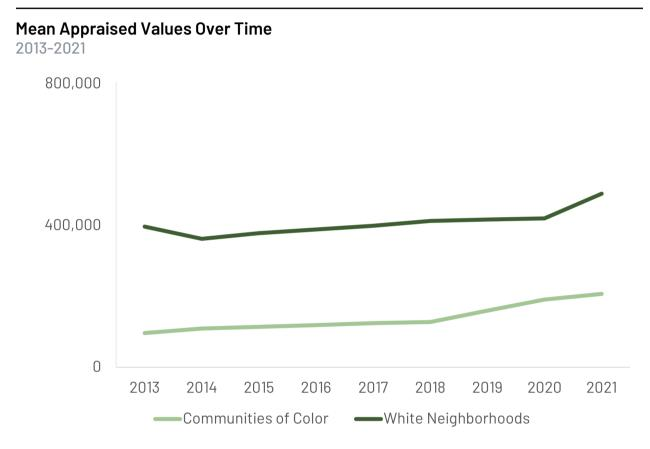
Mean Appraised Value in White Neighborhoods

\$489,596

Appraisers determine a home's value by taking into consideration the property and neighborhood characteristics. To make an "apples to apples" comparison, we use a regression model that takes into consideration neighborhood housing stock (e.g., size, type, age), socioeconomic status (e.g., property owners, employment rates, poverty), and amenities (e.g., retail stores, entertainment, services, parks). The above estimates are the mean appraised values in the metropolitan area for neighborhood with average housing stock, socioeconomic, and amenities.




Figure 1



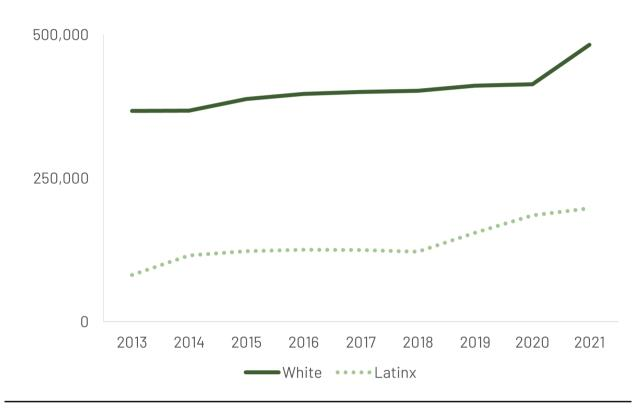
Source: Authors' analysis of FHFA UAD, 2006-2010, 2011-2015, and 2016-2020 American Community Survey 5-year estimates and 2013-2018 National Neighborhood Data Archive.

	2013	2014	2015	2016	2017	2018	2019	2020	2021
Communities of Color	96,687	109,377	113,997	119,042	124,441	127,930	159,728	190,433	206,993
White Neighborhoods	396,579	362,443	378,240	388,925	399,125	412,658	417,076	419,749	489,596



Mean Appraised Values Over Time

2013-2021



Source: Authors' analysis of FHFA UAD, 2006-2010, 2011-2015, and 2016-2020 American Community Survey 5-year estimates and 2013-2018 National Neighborhood Data Archive.

#### Metropolitan Area Racial Group Proportions, 2021



Citation: Howell, Junia and Elizabeth Korver-Glenn. 2022. "Metropolitan Area Supplemental Files ." In Appraised: The Persistent Evaluation of White Neighborhoods as More Valuable Than Communities of Color. eruka.org/appraised

3 | Albuquerque, NM