

Augusta-Richmond County, GA-SC

2021

Mean Appraised Value

\$251,005

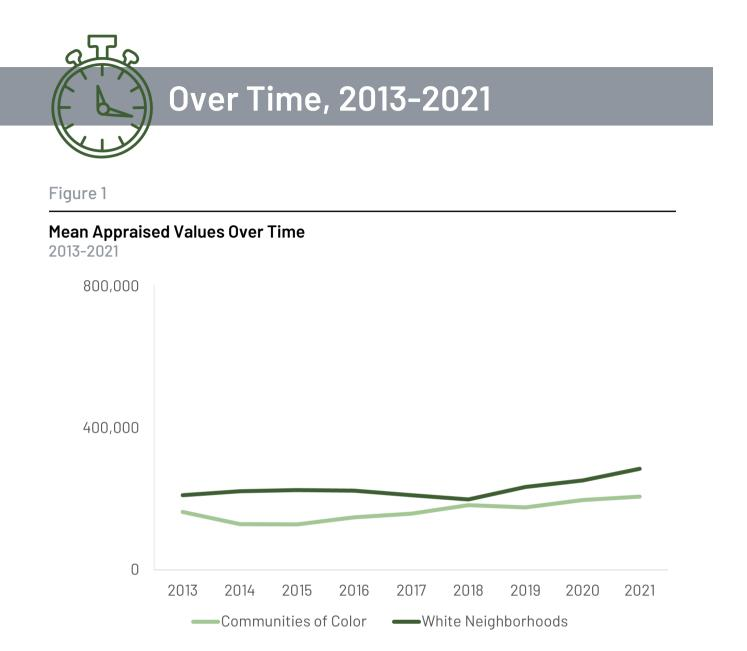
Mean Appraised Value in Communities of Color

\$207,742

Mean Appraised Value in White Neighborhoods


\$285,697

Appraisers determine a home's value by taking into consideration the property and neighborhood characteristics. To make an "apples to apples" comparison, we use a regression model that takes into consideration neighborhood housing stock (e.g., size, type, age), socioeconomic status (e.g., property owners, employment rates, poverty), and amenities (e.g., retail stores, entertainment, services, parks). The above estimates are the mean appraised values in the metropolitan area for neighborhood with average housing stock, socioeconomic, and amenities.



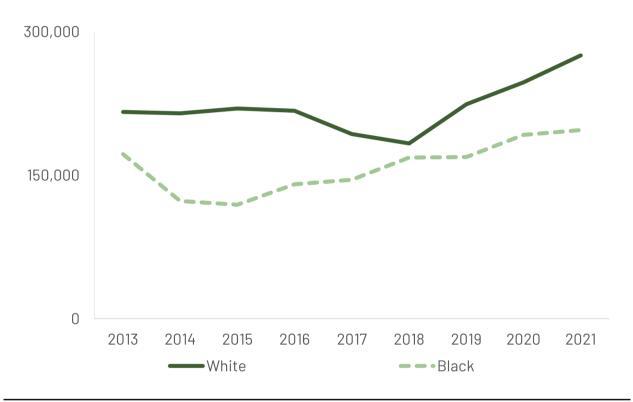
Source: Authors' analysis of FHFA UAD, 2006-2010, 2011-2015, and 2016-2020 American Community Survey 5-year estimates and 2013-2018 National Neighborhood Data Archive.

	2013	2014	2015	2016	2017	2018	2019	2020	2021
Communities of Color	164,107	129,743	128,652	148,525	159,560	183,533	177,028	198,027	207,742
White Neighborhoods	211,533	222,754	225,727	224,502	211,457	199,666	234,406	252,787	285,697



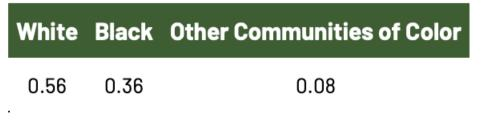
Mean Appraised Values Over Time

2013-2021



Source: Authors' analysis of FHFA UAD, 2006-2010, 2011-2015, and 2016-2020 American Community Survey 5-year estimates and 2013-2018 National Neighborhood Data Archive.

Metropolitan Area Racial Group Proportions, 2021



Citation: Howell, Junia and Elizabeth Korver-Glenn. 2022. "Metropolitan Area Supplemental Files ." In Appraised: The Persistent Evaluation of White Neighborhoods as More Valuable Than Communities of Color. eruka.org/appraised

3 | Augusta-Richmond County, GA-SC