

Harrisburg-Carlisle, PA

2021

Mean Appraised Value

\$263,301

Mean Appraised Value in Communities of Color

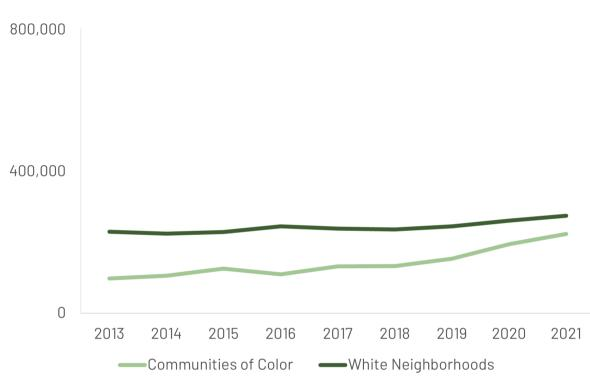
\$223,688

Mean Appraised Value in White Neighborhoods

\$275,635

Appraisers determine a home's value by taking into consideration the property and neighborhood characteristics. To make an "apples to apples" comparison, we use a regression model that takes into consideration neighborhood housing stock (e.g., size, type, age), socioeconomic status (e.g., property owners, employment rates, poverty), and amenities (e.g., retail stores, entertainment, services, parks). The above estimates are the mean appraised values in the metropolitan area for neighborhood with average housing stock, socioeconomic, and amenities.





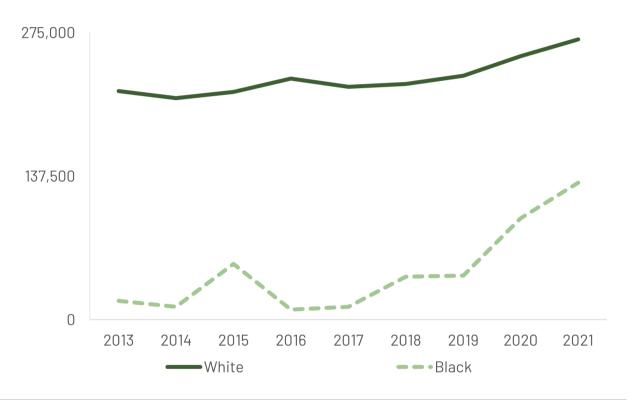
Source: Authors' analysis of FHFA UAD, 2006-2010, 2011-2015, and 2016-2020 American Community Survey 5-year estimates and 2013-2018 National Neighborhood Data Archive.

	2013	2014	2015	2016	2017	2018	2019	2020	2021
Communities of Color	98,148	106,406	126,336	110,155	132,708	132,974	154,054	194,851	223,688
White Neighborhoods	230,325	224,686	229,290	245,160	238,741	236,620	245,538	261,237	275,635



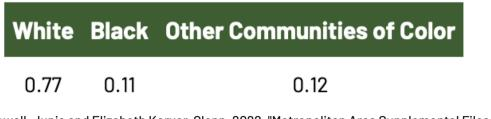


2013-2021



Source: Authors' analysis of FHFA UAD, 2006-2010, 2011-2015, and 2016-2020 American Community Survey 5-year estimates and 2013-2018 National Neighborhood Data Archive.

Metropolitan Area Racial Group Proportions, 2021



Citation: Howell, Junia and Elizabeth Korver-Glenn. 2022. "Metropolitan Area Supplemental Files ." In Appraised: The Persistent Evaluation of White Neighborhoods as More Valuable Than Communities of Color. eruka.org/appraised

3 | Harrisburg-Carlisle, PA