

Rochester, NY

2021

Mean Appraised Value

\$238,729

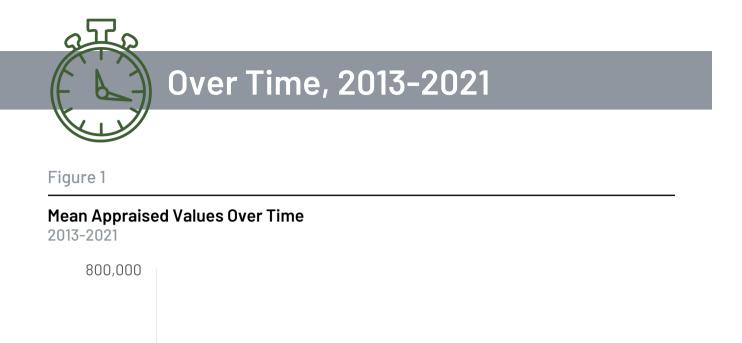
Mean Appraised Value in Communities of Color

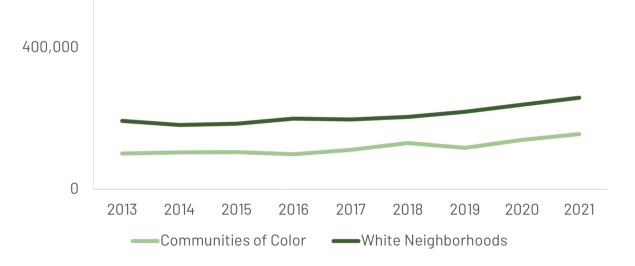
\$155,323

Mean Appraised Value in White Neighborhoods

\$258,014

Appraisers determine a home's value by taking into consideration the property and neighborhood characteristics. To make an "apples to apples" comparison, we use a regression model that takes into consideration neighborhood housing stock (e.g., size, type, age), socioeconomic status (e.g., property owners, employment rates, poverty), and amenities (e.g., retail stores, entertainment, services, parks). The above estimates are the mean appraised values in the metropolitan area for neighborhood with average housing stock, socioeconomic, and amenities.





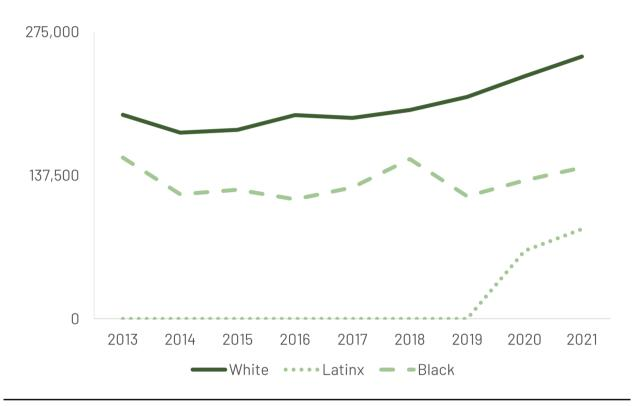
Source: Authors' analysis of FHFA UAD, 2006-2010, 2011-2015, and 2016-2020 American Community Survey 5-year estimates and 2013-2018 National Neighborhood Data Archive.

	2013	2014	2015	2016	2017	2018	2019	2020	2021
Communities of Color	100,351	103,755	104,678	98,593	111,294	130,520	116,982	138,665	155,323
White Neighborhoods	192,580	181,323	184,787	199,166	197,102	203,926	218,391	238,226	258,014



Mean Appraised Values Over Time

2013-2021



Source: Authors' analysis of FHFA UAD, 2006–2010, 2011–2015, and 2016–2020 American Community Survey 5-year estimates and 2013–2018 National Neighborhood Data Archive.

Metropolitan Area Racial Group Proportions, 2021



Citation: Howell, Junia and Elizabeth Korver-Glenn. 2022. "Metropolitan Area Supplemental Files ." In Appraised: The Persistent Evaluation of White Neighborhoods as More Valuable Than Communities of Color. eruka.org/appraised

3 | Rochester, NY